

# The GLE $_{\mbox{\scriptsize suv}}$

Price list from 22<sup>nd</sup> April - 31<sup>st</sup> July 2025

Mercedes-Benz



# Welcome

At Mercedes-Benz we appreciate the importance of detail. Over the following pages you'll find model prices and a breakdown of standard and optional equipment, as well as details of the attractive finance offers and benefits that are available to every Mercedes-Benz driver.

We have highlighted some of the best styling features both inside and out, some of the new technology features and some body styling options which all combine to give you a unique driving experience. To experience a full listing of what is available; please speak directly to your local Mercedes-Benz Dealer.

Of course, some things have to be experienced to be truly appreciated, such as the qualities that set a Mercedes-Benz apart, which is why we'd like to invite you for a test drive at your local Mercedes-Benz Dealership. Discover the location and the contact details of your local Mercedes-Benz Dealership at www.mercedes-benz.ie














Some of the model features, optional extras and colours shown may not be available, or may only be available in a different specification, or at a different price.



















Some of the model features, optional extras and colours shown may not be available, or may only be available in a different specification, or at a different price.





# Model prices suv

|                           | Nox    | WLTP | VRT Band |          |      |     | Electric<br>Driving |              |
|---------------------------|--------|------|----------|----------|------|-----|---------------------|--------------|
| Model Description         | Values | C02  | %        | Road Tax | СС   | ВНР | Range               | Retail Price |
| DIESEL                    |        |      |          |          |      |     |                     |              |
| GLE 300 D 4MATIC          | 8.8    | 181  | 35%      | €600     | 1993 | 269 | -                   | €131,675     |
| GLE 300 D 4MATIC          | 8.8    | 191  | 41%      | €790     | 1993 | 269 | -                   | €142,795     |
| GLE 300 D 4MATIC AMG Line | 8.8    | 177  | 35%      | €600     | 1993 | 269 | -                   | €141,974     |
| GLE 300 D 4MATIC AMG Line | 8.8    | 191  | 41%      | €790     | 1993 | 269 | -                   | €154,007     |
| GLE 450 D 4MATIC          | 8.3    | 198  | 41%      | €790     | 2989 | 367 | -                   | €154,665     |
| GLE 450 D 4MATIC          | 8.3    | 212  | 41%      | €1,250   | 2989 | 367 | -                   | €152,730     |
| GLE 450 D 4MATIC AMG Line | 8.3    | 197  | 41%      | €790     | 2989 | 367 | -                   | €165,877     |
| GLE 450 D 4MATIC AMG Line | 8.3    | 212  | 41%      | €1,250   | 2989 | 367 | -                   | €165,877     |
| PETROL                    |        |      |          |          |      |     |                     |              |
| GLE 450 4MATIC            | 12.7   | 222  | 41%      | €1,250   | 2999 | 381 | -                   | €150,800     |
| GLE 450 4MATIC            | 12.7   | 233  | 41%      | €2,400   | 2999 | 381 | -                   | €148,865     |
| GLE 450 4MATIC AMG Line   | 12.7   | 218  | 41%      | €1,250   | 2999 | 381 | 1                   | €162,012     |
| GLE 450 4MATIC AMG Line   | 12.7   | 233  | 41%      | €2,400   | 2999 | 381 | 1                   | €160,077     |

# $Model\ prices\ {\hbox{suv}}$

|                                       | Nox    | WLTP | VRT Band |          |      |     | Electric<br>Driving |              |
|---------------------------------------|--------|------|----------|----------|------|-----|---------------------|--------------|
| Model Description                     | Values | C02  | %        | Road Tax | СС   | ВНР | Range               | Retail Price |
| PETROL PHEV                           |        |      |          |          |      |     |                     |              |
| GLE 400 e 4MATIC                      | 8.6    | 71   | 9%       | €150     | 1999 | 252 | 107 km              | €107,130     |
| GLE 400 e 4MATIC AMG Line             | 8.6    | 67   | 9%       | €150     | 1999 | 252 | 111 km              | €114,743     |
| DIESEL PHEV                           |        |      |          |          |      |     |                     |              |
| GLE 350 de 4MATIC                     | 10.6   | 60   | 9%       | €150     | 1993 | 197 | 106 km              | €107,625     |
| GLE 350 de 4MATIC AMG Line            | 10.6   | 55   | 9%       | €150     | 1993 | 197 | 112 km              | €115,238     |
| AMG                                   |        |      |          |          |      |     |                     |              |
| MERCEDES-AMG GLE 53 4MATIC+ PLUS      | 13.7   | 233  | 41%      | €2,400   | 2999 | 435 | -                   | €186,445     |
| MERCEDES-AMG GLE 63 S 4MATIC+ Premium | 19.5   | 284  | 41%      | €2,400   | 3982 | 612 | -                   | €266,060     |
| MERCEDES-AMG GLE 53 Hybrid 4MATIC+    | 6.3    | 92   | 11.25%   | €170     | 2999 | 449 | 89 km               | €155,555     |



# Mercedes-Benz User Experience (MBUX)

Transforming the in-car user experience, thanks to MBUX: Controlled via voice or touch input, the innovative infotainment system can over time even predict personal habits thanks to artificial intelligence.





### Voice control

- Activated by the keywords "Hey Mercedes", the new intelligent voice control LINGUATRONIC¹ lets you control many of the infotainment functions, including destination input, phone calls or music selection
- MBUX is able to understand different accents and will adjust to you over time
- MBUX even understands indirect commands.
   Feeling chilly? Just say "I feel cold" and MBUX will adjust the temperature for you

### Personalisation

- Turn the new GLE into your very own Mercedes-Benz by personalising driving modes, radio stations and much more
- Your personal settings can be saved in up to seven different profiles, making your driving experience the best one possible
- Thanks to artificial intelligence, MBUX is able
  to learn and adapt over time. It will be able to
  predict your personal habits, such as navigation for
  frequently-driven routes, or the radio station you
  like to listen to on your way home from work

### **Touch inputs**

- Beside voice control you can operate MBUX via touchscreen, the touchpad on the centre console, as well as touch control buttons on the steering wheel
- The touchpad recognises your handwriting should you wish to enter addresses or phone numbers silently

### Maintenance and service

 Wondering when the next service is due? Or how much further you can drive until you need to stop at a petrol station? Just ask your MBUX – it will tell you the answer


<sup>1</sup>LINGUATRONIC off-board functions are currently only available for three years

# Mercedes me connect Stay connected any time, anywhere.

# Mercedesme

Mercedes me is a range of innovative online services designed to enhance your Mercedes-Benz experience. Accessible via mobile, tablet or PC, Mercedes me lets you enjoy the highest standards of care and support, in a way that integrates seamlessly with your busy lifestyle.

# Safety and Service – Mercedes me connect helps to keep you and your car safe Check your car's oil level, tyre pressure and fuel from your phone so you'll be ready for every journey.




# Live Traffic Information, Parked Vehicle Locator and much more with Mercedes me connect

Forgot where you've parked? Parked Vehicle Locator¹ will show you exactly where your car is as long as you're in a 2 km radius of where you parked. Real-time traffic data and dynamic route with shorter journey times.

### Comfort - connect to your car anytime, anywhere

Forgot to lock your car? With Remote Car Lock² you will receive a notification on your smartphone to let you know. With one tap, you can lock and unlock your vehicle so you never have to worry.



Available on all models with the Vehicle Monitoring package. This option may vary between standard and additional cost dependent on the model

<sup>2</sup>Part of the Vehicle Status package. This option may vary between standard and additional cost dependent on the model

Images shown are for illustration purposes or

# Plug-in Hybrid Electric Vehicle (PHEV) The GLE 400 e 4MATIC & GLE 350 de 4MATIC

Plug-in hybrid vehicles enjoy the same functionality of full Hybrid technology, with the added benefit that they can be charged from an external electricity source.

GLE 400 e 4MATIC Petrol – 1,999 cc, 4-cylinder, 252 hp/185 kW Electric motor – 136 hp/100kW GLE 350 de 4MATIC Petrol – 1,993 cc, 4-cylinder, 197 hp/185 kW Electric motor – 136 hp/100kW



# Standard equipment Charging cable – Mode 3 cable (5 metres, straight), for wallbox and public charging stations Charging cable – Mode 2 cable (5 meters. straight) for domestic socket Charging system rated at 7.4kW AC (Home Wallbox) Charging system rated at 11kW AC (Public Wallbox) Pre-entry climate control Radar-based recuperation Remote and Charging Services Plus

| Technical details   |                                |
|---|--------------------------------|
| Equivalent All-Electric Range (EAER) <sup>2</sup>                                 | 103 –104 km                    |
| Charging time Public Wallbox (11 kW AC) 10-80%³ Home Wallbox (7.4 kW AC) 10-100%⁴ | 2 hrs 50 mins<br>3 hrs 45 mins |
| Range power consumption, combined <sup>2,5</sup>                                  | SUV: 273.0-247.0 kWh/100 km    |
| Battery type (capacity)   | lithium-ion (31 kWh)           |
| Capacity on-board charger   | 7.4 kW AC; 11 kW AC            |

<sup>2</sup>The indicated values were determined according to the prescribed measurement method - Worldwide Harmonised Light Vehicle Test Procedure (WLTP). Figures shown may include options which are not available in Ireland. For Plug-in Hybrid Electric Vehicle (PHEV) figures determined with the battery fully charged, using a combination of both battery power and fuel. These models require mains electricity for charging \$10 per compared to the procedure of the test of the procedure of t

# **Standard Exterior**



Option shown: high-tech silver metallic (code 992)

### **Engine, Transmission and Suspension**

Comfort Suspension with steel springs

DYNAMIC SELECT with choice of driving modes: 'Eco', 'Comfort', 'Sport' and 'Individual'

Some of the model features, optional extras and colours shown may not be available, or may only be available in a different specification, or at a different price



Option shown: high-tech silver metallic (code 992)

### Exterior

(19-inch) 10-spoke light-alloy wheelspainted vanadium silver (code R27)

EASY-PACK powered tailgate

Electrically Folding Exterior Mirrors

LED headlamps with Adaptive Highbeam Assist Plus

Rain-sensing windscreen wipers

Summer tyres



# **Standard Interior**



### Interior

Ambient lighting, staged - 64 colours

Front door sill panels with "Mercedes-Benz" lettering

Front seats with electric adjustment

THERMATIC two-zone automatic climate control

Velour floor mats

### **Communications, Safety and Assistance Systems**

**KEYLESS-GO Starting Function** 

MBUX Hard Disc Navigation

Parking package including reversing camera

Widescreen cockpit

Wireless phone charging<sup>1</sup>

### Trim and Upholstery

Brushed aluminium trim with light longitudinal grain (H46)

Leather - black

\*Compatible mobile phone required Some of the model features, optional extras and colours shown may not be available, or may only be available in a different specification, or at a different price

# AMG Line Exterior (Optional)



Option shown: sodalite blue metallic (code 992)



Option shown: sodalite blue metallic (code 992)

### Exterior: (In Addition/Replacement to Standard Exterior)

(20-inch) AMG 5-twin-spoke light-alloy wheels painted tremolite grey with a high-sheen finish (code RZV)

AMG front apron with chrome trim and distinctive air outlets

AMG side skirts painted in the vehicle colour

AMG rear apron with diffuser-look insert in black and trim strip in chrome

Diamond grille with Mercedes-Benz pattern in chrome, integrated Mercedes star

Flared wheel arches at front and rear, painted in the vehicle colour



# AMG Line Interior (Optional)



### Interior: (In Addition/Replacement to Interior Interior)

AMG brushed stainless steel sports pedals with black rubber studs

AMG floor mats in black velour with "AMG" lettering

Multifunction sport steering wheel, 3 spoke, flat bottom design

Roof liner in black fabric



### Trim and Upholstery

Brushed aluminium trim with light longitudinal grain (H46)

Leather - black

# 3rd row of seats for 2 people\* equipment highlights

The third seat row for two additional passengers can be quickly folded up or down at any time. Use the flexibility to suit your specific needs – depending on whether you wish to transport other passengers or a large amount of luggage.



<sup>\*</sup>Requires (547) Electrically-adjustable rear seats + (PWT) Advanced-Plus Package

<sup>\*</sup>Not available for PHEV or Mercede-Benz AMG 53, 63, 63S models

# Upholsteries

### **Standard Interior**









Standard Option Option

# Nappa leather / leather black (801A) Standard



Option



# Trim options













# Wheel options

### **Standard Exterior**



(19-inch) 10-spoke light-alloy wheels painted vanadium silver (27R) Standard



(20-inch) 5-twin-spoke light-alloy wheels painted highgloss black (30R) Option



(19-inch) 5-spoke light-alloy wheels painted matt black (48R)

Option



(20-inch) multi-spoke light-alloy wheels painted matt black with a high-sheen finish (60R) Option



(19-inch) 5-spoke light-alloy wheels aerodynamically optimised, painted black with a high-sheen finish (R57)
Option

# Wheel options

### **AMG Line Exterior**





(20-inch) AMG 5-twin-spoke light-alloy wheels painted in tremolite grey with a high-sheen finish



(21-inch) AMG 5-twin-spoke light-alloy wheelspainted black with Option (RYA)



(20-inch) AMG 5-twin-spoke light-alloy wheels painted in black with a high-sheen finish Option (RZW)



(22-inch) AMG 5-twin-spoke light-alloy wheelspainted high-gloss black with a high-sheen finish Option (RPJ)



(21-inch) AMG 5-twin-spoke light-alloy wheels painted high-gloss black



(22-inch) AMG 5-twin-spoke light-alloy wheels painted in black with a high-sheen finish Option (RXT)

# Colour options



















# Packages



### Advanced Package

without extra charge

- Advanced Package
- Smartphone integration
- · Preinstallation for digital key transfer
- . Package (steering code) multimedia / digital contents
- · Adaptive Highbeam Assist
- · Heat-insulating dark-tinted glass
- · Heated front seats
- . Wireless charging system for mobile devices in the front
- TIREFIT
- . 2 USB ports in the rear



### Advanced-Plus Package

- · Advanced Plus Package
- . Burmester\* surround sound system
- · MBUX augmented reality for navigation
- · Parking Package with 360-degree camera
- · KEYLESS-GO Comfort Package
- Memory Package
- · Smartphone integration
- · Preinstallation for digital key transfer
- · Package (steering code) multimedia / digital contents
- · Adaptive Highbeam Assist
- · Heat-insulating dark-tinted glass
- · Heated front seats
- · Wireless charging system for mobile devices in the front
- . TIREFIT
- . 2 USB ports in the rear



### Premium Package

- Premium Package
- · Panoramic sliding sunroof
- MULTIBEAM LED
- Burmester® surround sound system
- · Head-up display
- THERMOTRONIC automatic climate control
- . MBUX augmented reality for navigation
- · Parking Package with 360-degree camera
- · AIR BALANCE Package
- · Temperature-controlled cup holder
- ENERGIZING Package
- KEYLESS-GO Comfort Package
- Memory Package
- · Smartphone Integration
- Preinstallation for digital key transfer
- Blind Spot Assist
- · Package (steering code) multimedia / digital contents
- · Climatised front seats
- · Heat-insulating dark-tinted glass
- · Wireless charging system for mobile devices in the front
- TIREFIT
- . 2 USB ports in the rear

from\* €17,911

from\* €14,925





# Mercedes-AMG GLE Model lines overview









# Technical data suv

Standard

| Model  |                | GLE 300 d 4MATIC             | GLE 450 d 4MATIC             | GLE 400 e 4MATIC                          | GLE 450 4MATIC                     |
|--|----------------|------------------------------|------------------------------|---|------------------------------------|
| Engine   |                |                              |                              |   |                                    |
| Fuel delivery  |                | Diesel                       | Diesel                       | Petrol                                    | Petrol                             |
| Total displacement   | cc             | 1,993                        | 2,989                        | 1,999                                     | 2,999                              |
| Arrangement/cylinders/valves   |                | in-line/4/16                 | in-line/6/24                 | in-line/4/16                              | in-line/6/24                       |
| Power <sup>1</sup> Combustion engine Electric motor [Mild hybrid drive] System output                          | hp (kW) at rpm | 269 (198)/4,200<br>[20 (15)] | 367 (270)/4,000<br>[22 (16)] | 252 (185)/5,800<br>136 (100)<br>375 (280) | 381 (280)/5,800-6,100<br>[22 (16)] |
| Torque <sup>1</sup> Combustion engine Electric motor [Mild hybrid drive] System output                         | Nm at rpm      | 550/1,800-2200<br>-<br>-     | 750/1,350-2,800<br>-<br>-    | 400/2,000-3,200<br>440<br>650             | 500/1,800-5,000<br>-<br>-          |
| Compression ratio  |                | 15.5:1.0                     | tbc                          | 10:01                                     | 10:01                              |
| Equivalent All-Electric Range (EAER) <sup>2</sup>  | km             | -                            | -                            | 103-104                                   | -                                  |
| Battery type (capacity)  | kWh            | -                            | -                            | lithium-ion (31)                          | -                                  |
| Power consumption, combined <sup>2,3</sup>   | kWh/100km      | -                            | -                            | 273.0-247.0                               | -                                  |
| Charging time<br>Public Wallbox (11kW AC) 10-100% <sup>4</sup><br>Home Wallbox (7.4kW AC) 10-100% <sup>5</sup> |                | -                            | -                            | 2 hrs 50 mins<br>3 hrs 45 mins            | -                                  |
| Capacity on-board charger  |                | -                            | -                            | 7.4 kW AC; 11 kW AC                       | -                                  |
| Emissions standard   |                | Euro 6d-ISC-FCM              | Euro 6d-ISC-FCM              | Euro 6d-ISC-FCM                           | Euro 6d-ISC-FCM                    |
| Transmission   |                |                              |                              | ·   |                                    |
| PG-TRONIC PLUS 9-speed automatic   |                | •                            | •                            | •   | •                                  |

Figures according to Directive 80/1269/FEC in the currently applicable version. The indicated values were determined according to the prescribed measurement method - Worldwide Harmonised Light Vehicle Test Procedure (WLTP). Figures shown may include options which are not available in Irealand. For Plug-in thy Catagring The Combination of both battery prover and fuel. These models require mains electricity for charging "The Actarging The Charging The Chargi

# Technical data suv

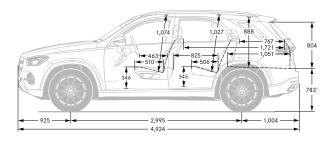
| Model                               |          | GLE 300 d 4MATIC | GLE 450 d 4MATIC | GLE 400 e 4MATIC | GLE450 4MATIC |
|-------------------------------------|----------|------------------|------------------|------------------|---------------|
| Performance                         |          |                  |                  |                  |               |
| Acceleration 0-100 km/h             | sec      | 6.9              | 5.6              | 6.1              | 5.6           |
| Top speed (electric mode)           | kph      | 230              | 250              | 210              | 250           |
| Weights and capacities              |          |                  |                  |                  |               |
| Kerb weight <sup>6</sup>            | kg       | 2,335            | 2,405            | 2,645            | 2,310         |
| Perm. Gross Vehicle Weight          | kg       | 2,970            | 3,110            | 3,010            | 3,230         |
| Boot capacity - seats up/seats down | 1        | 630/2,055        | 630/2,055        | 490/1,915        | 630/2,065     |
| Towing capacity - unbraked/braked   | kg       | 750/2,700        | 750/2,700        | 750/2,700        | 750/2,700     |
| Fuel tank capacity/of which reserve | 1        | 85/9             | 85/9             | 65/9             | 85/9          |
| Turning circle                      | m        | 12.02            | 12.02            | 12.02            | 12.02         |
| Fuel consumption <sup>7,8,9</sup>   |          |                  |                  |                  |               |
| Combined (consumption dependent     | l/100 km |                  | 8.3-8.0          | 10.2-1.0         | 10.5-9.9      |
| on chosen optional equipment)       | mpg      | 37.2-39.8        | 34.0-35.3        | 256.8-282.5      | 26.9–28.5     |
|                                     |          |                  | ·                |                  |               |

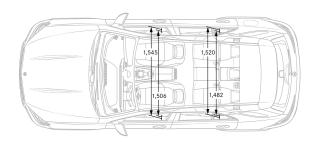
Figures according to Directive 92/21/EC (kerb weight with fuel tank 90% full, driver, 68 kg, and luggage, 7 kg) for standard-specification vehicles. Optional extras and accessories will generally increase this figure and reduce the payload capacity accordingly. 'All figures are based on a standard specification with the smallest tyre size. \*The indicated values were determined according to the prescribed measurement method - Worldwide Harmonised Light Vehicle Test Procedure (WLTP). Figures shown may include options which are not available in Ireland. Figures shown are for comparability purposes; only compare with other cars tested to the same technical procedures. Figures may not reflect real life driving results, which will depend upon a number of factors including factory-fitted options, accessories fitted (post registration), variations in weather, driving styles and vehicle load.

## **GLE SUV**









<sup>1</sup>With steel suspension All measurements in millimetres. The dimensions shown are mean values and apply to standard-specification, unladen vehicles

### GLE SUV - Boot capacity



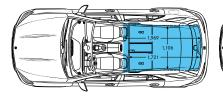


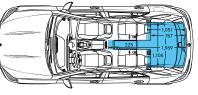


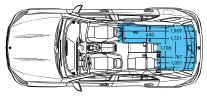


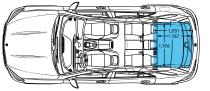


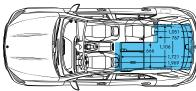






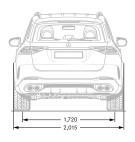


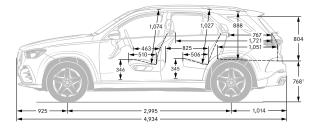




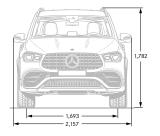
## SUV - Mercedes-AMG GLE 53 4MATIC+

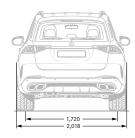


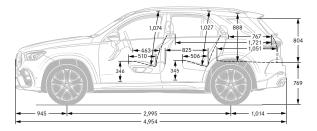




SUV - Mercedes-AMG GLE 63 S 4MATIC+







# SUV - Mercedes-AMG GLE 53 4MATIC+ - Boot capacity



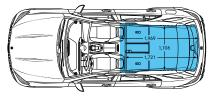


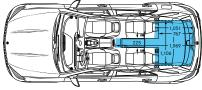


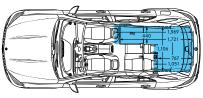


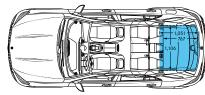


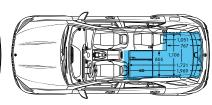






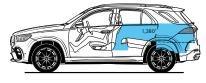






### SUV - Mercedes-AMG GLE 63 S 4MATIC+ - Boot capacity



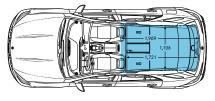


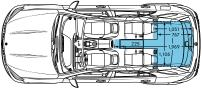


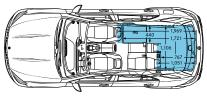


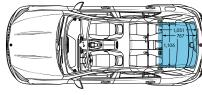


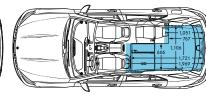
















# Mercedes me

Welcome to your Mercedes-Benz world.

Imagine if ...you could connect with your Mercedes-Benz? With Mercedes me connect, you can! Mercedes me connect offers you new connectivity services that make driving more comfortable and incorporates your car into your personal lifestyle.

### Standard Services

- Maintenance Management
- Telediagnostics
- Breakdown Management
- Accident Recovery
- Mercedes-Benz Emergency Call System

### Remote Online Services<sup>1</sup>

- Remote Retrieval of Vehicle Status (fuel level, tyre pressure etc.)
- Parked Vehicle Locator
- Vehicle Tracker
- Geofencing
- Door lock / unlock function



Getting connected is easy. Just set up your Mercedes me account and get in touch with your Mercedes-Benz dealer to connect your vehicle to your profile to access your Mercedes me connect services.

Contact your dealer to get connected, or go to www.mercedes.me for more details.

Follow us on the following social media channels:

- f facebook.com/MercedesBenzCarsIreland
- instagram.com/mercedesbenz\_cars\_ireland
- in linkedin.com/company/motor-distributors-ltd
- twitter.com/MercedesBenzIre
- youtube.com/mercedes-benzireland

Motor Distributors Ltd.
Naas Road
Dublin 12
Ireland
www.mercedes-benz.ie

Information correct at time of going to print. Prices and specifications are subject to change without prior notice. Prices quoted do not include dealer and delivery related charges. Images are for illustrative purposes only, actual product may vary. For more specific information in relation to the range of models, features, optional extras, colours and services available please speak to your local authorised Mercedes-Benz dealer.